











## **Enables printing on cylindrical objects!**

# Kebab MkII Kebab MkII L

#### Kebab MkII

Maximum weight of

#### Kebab MkII L



<u> </u>			1			
<b>■</b> Specifi	cations					
Item		Kebab MK II	Kebab MK II L			
Item code		OPT-J0432	OPT-J0433			
Compatible p	orinter model	UJF-3042MkII e UJF-3042MkII / UJF-3042MkII Ex	UJF-6042Mkll e / UJF-6042Mkll UJF-7151 plusll / UJF-7151 plus			
Rotary degree	of print material	±360 degrees or more (no limitation)				
Rotation syst	tem	Rollers				
Applicable of	ojects	Cylindrical objects (uneven surface must not affect rotation)				
Applicable roundness		0.5mm or less to protect the printer body *Accuracy is not guaranteed.				
Printable size		Length: 30mm-300mm Diameter: 10mm-110mm	Length: 30mm-600mm Diameter: 10mm-110mm			
Printable	Feeding direction (X)	Entire circumfere	ence of an object			
- mable	Drint hood					

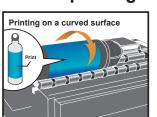
Small diameter: 1.5 kg or less

600mm or less

Small diameter: 1.5 kg or less Large diameter: 2 kg or less



#### Beautiful seamless 360-degree surface printing with simple steps



Mount the Kebab MkII unit on vour printer and set an object on the rollers. Use the dedicated software to start 360-degree printing automatically. The unit can be easily mounted by simply fixing it with screws and inserting









## Supports operability and the fineness of print-outs.

Raster Link 7

Improves the reproducibility of special effects (such as transparency) of PDF data

Increases RIP processing speed of PDF data by 25% on average Prints out the variable data by Variable print function JigLink function enables jig management by bar code

Variable printing function






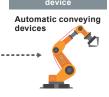
## **Automation of printing** processes

Adaptable to "Mimaki Device Language (MDL)" to realize automation of printing processes

Using MDL commands allows you to automate printer control, job management, and workpiece conveying device operation from an external device







	Item	UJF-3042MkII e	UJF-6042MkII e		
Print head		On-demand piezo head			
Printing resol	ution	1200 × 1200 dpi maximum			
Maximum pri	ntable area	width: 300mm depth: 420mm (A3)	width: 610mm depth: 420mm (A2)		
Ink	Type/color	LH-100 (C, M, Y, K, W, CI) LUS-120 (C, M, Y, K, W, CI) LUS-150 (C, M, Y, K, W) PR-200 (primer)	LH-100 (C, M, Y, K, Lc, Lm, W, Cl) LUS-120 (C, M, Y, K, Lc, Lm, W, Cl) LUS-150 (C, M, Y, K, W) PR-200 (primer)		
	Capacity	250 ml/1L (sup	plied in bottles)		
Media	Thickness	153mm (6	in) or less		
	Weight	5 kg (11 lb) or less	8 kg (18 lb) or less		
Interface		USB2.0/Ethernet			
Certifications		VCCI-Class A, FCC-Class A, IEC62368-1, ETL CE Mark (EMC Directive, Low Voltage Directive, Machinery Directive) CB Report, RoHS, REACH, ENERGY STAR, EAC, RCM			
Power supply	/	Single phase AC100-240V, ±10%, 50/60Hz ±1Hz			
Power comsu	umption	1000W or less			
Operation	Temperature	20°C to 30°C (68°F to 86°F)			
environment	Humidity	35 to 65% RH (No condensation)			
	Guaranteed accuracy temperature	20°C to 25°C	(68°F to 77°F)		
	Temperature gradient	±10°C / h or less (±50°F / h or less)			
	Dust level	Equivalent to a gene	neral office floor level		
RIP Software		RasterLink7 (provided as standard software)			
External dime (W × D × H)	ensions	1,355 × 1,290 × 856 mm 53 × 51 × 34 in	1,665 × 1,290 × 856 mm 66 × 51 × 34 in		
Weight		135 kg / 298 lb	150 kg / 331 lb		

Option	
- Optioi	3

- 1		
Item	Item code	Remark
IONIZER UNIT 30	OPT-J0414	Static eliminator for UJF-3042MkII e
IONIZER UNIT 60	OPT-J0415	Static eliminator for UJF-6042MkII e

	Item	Item code	Remark			
LH-100	Cyan	LH100-C-BA				
GREENGUARD Gold certified ink	Magenta	LH100-M-BA				
	Yellow	LH100-Y-BA				
	Black	LH100-K-BA	1L bottle			
	Light Cyan	LH100-LC-BA	TE Bottle			
	Light Magenta	LH100-LM-BA				
	White	LH100-W-BA				
	Clear	LH100-CL-BA				
LUS-120	Cyan	LUS12-C-BA				
CREENGUARD Gold certified ink  LUS-120 GREENGUARD Gold certified ink  LUS-150 GREENGUARD Gold certified ink  IJ Primer PI	Magenta	LUS12-M-BA				
	Yellow	LUS12-Y-BA	-1L bottle			
	Black	LUS12-K-BA				
	Light Cyan	LUS12-LC-BA				
	Light Magenta	LUS12-LM-BA				
	White	LUS12-W-BA				
	Clear	LUS12-CL-BA				
	Cyan	LUS15-C-BA				
	Magenta	LUS15-M-BA				
	Yellow	LUS15-Y-BA	1L bottle			
	Black	LUS15-K-BA				
	White	LUS15-W-BA				
I I Daissan Di	D 200	PR200-Z-BA	1L bottle			
13 Primer P	N-200	PR200-Z-B2	250ml bottle			
Flushing liqu	uid 07	FL007-Z-BA	1L bottle			
H-100, LUS-12	20, and LUS-150 are also av	vailable in 250ml bottle	es.			

As physical properties of ink (adhesion, weather resistance etc.) are different depending on media, please be sure

Depending on the application, primers, other surface treatment or surface protection such as lamination may be

#### ♠ Safety notice:

This product is equipped with UV irradiation equipmer Please pay attention to the following notes in order to use safely.

•Do not look directly into the UV light source nor place your hand, or expose your skin directly to the UV light source.
•Depending upon print mode, some VOC emittance from printed parts not yet cured and hardened may occur. In addition, please be sure to read and follow the instructions and guidelines of the manual carefully.

Hybrid Services Ltd

Some of the samples in this catalog are artificial renderings. Specifications, design and dimensions stated in this catalog may be subject to change without notice (for technical improvements, etc). The corporate names and merchandise names written on this catalog are the trademark or registered trademark of the respective corporations. Inkjet printers print using extremely fine dots, so colors may very slightly vary after replacement of the printing heads. Also note that if using multiple printer units, colors could vary slightly from one unit to other unit due to slight individual differences.

The specifications described in this catalog are as of October 2021.



#### Mimaki Europe B.V.

Stammerdiik 7E. 1112 AA Diemen, the Netherlands : +31 20 4627640

: www.mimakieurope.com : @MimakiEurope Instagram: @mimaki\_europe

No 3, Gateway, Crewe. CW1 6YY T: 01270 501900 E: info@hvbridservices.co.uk

hybrid

Mimaki is exclusively distributed in the UK and Ireland by:









**Mimaki** 





## **Creating Unlimited Originality**



## **Creating Unlimited Originality**





4min. 22sec.

6min. 42sec.

8min. 51sec.

11min, 59sec.

5min. 08sec.

7min. 28sec.

9min. 46sec.

15min. 57sec.

5min, 36sec.

8min. 11sec.

10min. 36sec.

18min. 09sec.

52 sheets per hour.

3.52

2.99

#### Reliable productivity with industry-leading printing speed

The industry-leading printing speed achieves a throughput of 38 A4 prints per hour for the UJF-3042Mkll e and 52 for the UJF-6042Mkll e.

UJF-6042MkII e

Draft 600×600 8

High-speed 600×900 12

38 sheets per hour.

Standard 600×1200 16 1.44

3. Color + White simultaneous printing in high-density mode

#### UJF-3042MkII e

#### 1 Process color printing

1. Process color printing						1. Process color printing			
Print mode	Resolution	Pass	Printing speed (m²/h)	Printing time per table	Ш	Print mode	Resolution	Pass	Printing
Draft	600×600	8	2.48	3min. 03sec.		Draft	600×600	8	
High-speed	600×900	12	1.62	4min. 40sec.		High-speed	600×900	12	
Standard	600×1200	16	1.22	6min. 12sec.		Standard	600×1200	16	1.7
High quality	1200×1200	16	0.89	8min. 27sec.		High quality	1200×1200	16	1.28

2. Color + Spot color simultaneous printing

2. Color + 9	2. Color + Spot color simultaneous printing			:	2. Color + Spot color simultaneous printing				
Print mode	Resolution	Pass	Printing speed (m²/h)	Printing time per table		Print mode	Resolution	Pass	Printing
Draft	600×600	8	2.08	3min. 38sec.		Draft	600×600	8	
High-speed	600×900	12	1.44	5min. 14sec.		High-speed	600×900	12	
Standard	600×1200	16	1.12	6min. 46sec.		Standard	600×1200	16	1.5
High quality	1200×1200	16	0.69	10min. 55sec.		High quality	1200×1200	16	0.96

3. Color + White simultaneous printing in high-density mode

Print mode	Resolution	Pass	Printing speed (m²/h)	Printing time per table	
Draft	600×600	8	1.88	4min. 01sec.	
High-speed	600×900	12	1.33	5min. 40sec.	
Standard	600×1200	16	1.03	7min. 21sec.	
High quality	1200×1200	16	0.62	12min. 14sec.	

<A4 size prints per hour>

Draft mode (600 × 600dpi 8P) (For process color printing)\*

\*The time taken for setting the material, the printer's operating time after

#### Head layout enables two-layer simultaneous printing

The staggered printhead arrangement allows two-layer simultaneous printing with both process and spot colors to maintain high productivity.\*

The UJF-6042MkII e can be equipped with light color (Lc/Lm) inks, enabling CMYK + LcLm + Spot colors (W+W, W+Cl, W+Pr, or Pr+Cl) color sets.


By adding light colors, smoother gradations and natural skin tones can be expressed to produce lively prints.

\*Some ink sets may not allow simultaneous printing.

#### Mimaki's image quality control technology ensures more beautiful prints

High image quality achieved with the MFD2 (Mimaki Fine Diffusion2) technology /NEW/

The image processing function RasterLink7 carries out hybrid image processing combining the commonly-used "pattern dither method" and "error diffusion processing." Before printing, the RIP software processes the image data using MFD2, which suppresses noise and color unevenness and realizes beautiful prints. (Japan Patent No. 5230816)





MAPS4 (Mimaki Advanced Pass System 4) Variable dots

Banding (horizontal stripes) and uneven color can be reduced

to realize smooth prints by printing pass boundaries fading in


gradation. Based on printing conditions such as media/ink

type and resolution, the most suitable gradation pattern is

#### Waveform control

Thanks to Mimaki's unique advanced ink droplet ejection control, droplets with high circularity are ejected to make them accurately land on the media, enabling sharp expression of characters, lines, and edges.

<Droplets ejected with low circularity>

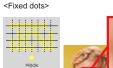


## <Droplets ejected with high circularity> .... . . . . . . . . . .

# <With MAPS4>

automatically selected and printed.

Three different droplet sizes including a minimum of 5pl, are used for high-quality prints with reduced graininess.







The sensor automatically detects the nozzle condition. When the NCU detects a missing nozzle, it automatically performs cleaning to solve the Ink emission is determined to problem.

If there is a nozzle problem that cannot lowering printing speed.

that emits no ink is

<With ink circulation

#### High-performance inks expand the range of applications

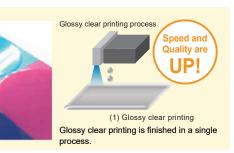
Rigid UV ink "LH-100" with excellent color rendering The flexible UV ink "LUS-120" enables printing on and reproducibility

The rigid UV ink "LH-100" provides excellent color rendering and reproducibility. With its high scratch resistance, it can be widely used for goods such as smartphone cases and key chains, and for printing original designs on parts and gadgets.





Precision control of clear ink that offers valuable new printing effects



"Mimaki Clear Control (MCC)" has been newly added to produce high-quality clear prints. MCC minimizes the ink curing time by performing clear ink printing and UV-light irradiation simultaneously, and provides a gorgeous glossy clear finish that reduces dust adhesion and air bubbles.

#### **Surface hardening Gloss, Matte, and Embossed prints and 129** types of textured prints using clear ink for enhanced design

Clear ink for a Glossy finish, a Matte finish for a subdued matte effect, or Embossed printing, which prints partial areas multiple times for a glossy, three-dimensional effect, can be used to create high value-added prints,

creating distinctive textures and a sense of luxury. In addition, the "ARTISTA UV Texture Library" is available to provide 129 types of textures. Texture printing with clear ink can realize more elaborate designs. The ARTISTA UV Texture Library will be registered on your computer when RasterLink7 is The ARTISTA UV Texture Library installed.



<Matte print> <Embossed print>

allows selection from a wide

soft materials such as leather and TPU

This ink has 170% stretchability after curing. Its ink film is flexible and bendable. Excellent beauty and durability, and ideal for printing on soft materials such as leather and polyurethane and other applications that require bending.



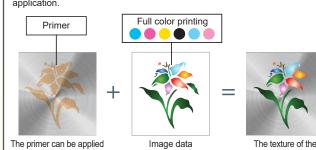
#### Inkjet primer increases ink adhesion

The PR-200 inkjet primer can be used to increase ink adhesion. When color ink alone does not adhere well to the material, an inkjet primer can be used to improve adhesion. PR-200 can be used to improve adhesion to resinous materials, glass, metal, and materials with various surface



## Automatic primer application by inkjetting

The primer can be applied only to required areas by inkjetting. This feature can retain the texture of the material that would be lost in manual primer application.









to required areas only

located in the front for easie daily maintenance (stirring). Indicator light\* Vacuum table

checked easily even from a USB, Ethernet

Full cover

material can be retained

Ink bottles

\*These options are for the UJF-3042MkII e

## Reliable functions for stable operation

Sharp finish with less graininess

Print head be defective by case of light NCU is an option for the UJF-3042MkII e

be solved by cleaning, it automatically replaces the defective nozzle with an alternate one for each nozzle, which

NRS is automatically set based on the NCU data. NRS may be unusable in some print modes

## MCT (Mimaki Circulation Technology)

An ink circulation mechanism is provided in the ink tank and ink path. It circulates white ink periodically to prevent nozzle trouble due to deposited ink pigments and to stabilize printing performance

<Without ink circulation

## NCU (Nozzle Check Unit)

enables continuous printing without

NRS (Nozzle Recovery System)

substituted with an alternate nozzle.

UJF-6042MkII e

(4 printheads in a staggered

The UJF-3042Mkll e can print

UJF-3042MkII e

(3 printheads in a staggered